Creative-C
CONCEPT

www.creativeconcept.co

UX-UI Design

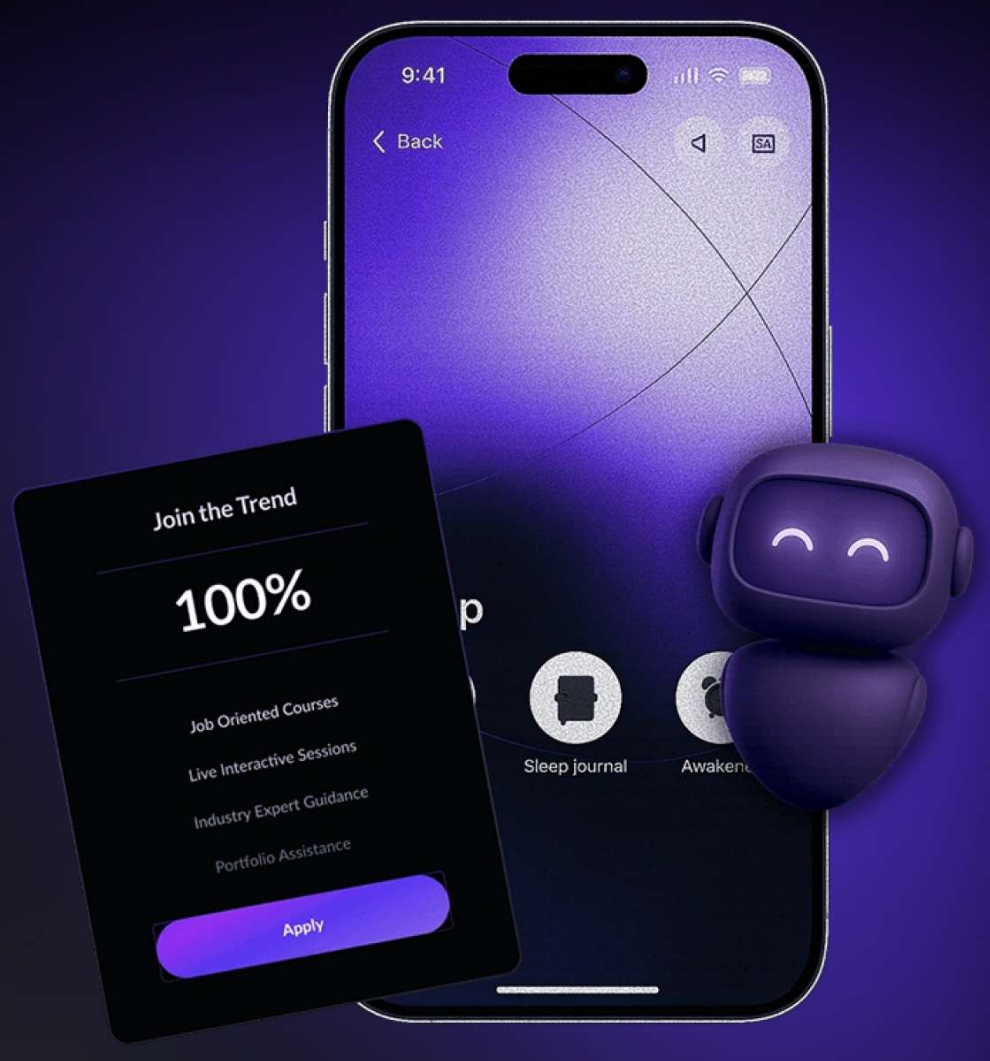

DURATION

03

MONTHS

Modules

This 3 to 4 months professional UI UX design certification course is crafted to build future-ready UI UX designers. Creative Concept offers industry-focused UI UX Design training in Pune, enabling learners to develop user-centered thinking, design strategy, wireframing, prototyping, and usability skills required for successful digital product careers.

Module#1

UX Research & Design Thinking

Understand users through research, personas, journey mapping, and problem-solving strategies.

Module#2

Wireframing & Prototyping

Create low to high-fidelity wireframes and interactive prototypes using industry tools.

Module#3

User Interface Design

Design visually engaging and responsive interfaces with layouts, color systems, and components.

Module#4

Usability Testing & Portfolio

Test designs for usability, refine user flows, and build job-ready UI UX case studies.

Checkout

BENEFITS

100%
JOB ORIENTED

ISO
CERTIFIED

LIVE
SESSIONS

PRO
MENTORSHIP



Why they CHOOSE US

~ Ravi Pande

"I joined the UX/UI Design course at Creative Concept Institute as a beginner. The practical training, real project work, and clear explanations helped me understand user experience and interface design properly. The hands-on approach boosted my confidence and improved my design thinking skills."

~Janvi Shah

"Creative Concept Institute's UX/UI course is well structured and beginner friendly. From user research to wireframing and prototyping, everything was taught practically. The trainers provided constant guidance, which helped me confidently work on real app and website design projects."

~ Saurabh Kulkarni

"I had no prior UX/UI knowledge before joining Creative Concept Institute. The course helped me understand user-centered design through practical assignments and real examples. The learning environment and faculty support made the entire experience smooth and engaging."

~ Mithun Warde

"The UX/UI Design course at Creative Concept Institute focuses on practical learning and real-world applications. Working on live projects helped me understand user flows, layouts, and design systems. The trainers explained concepts clearly and encouraged creative thinking throughout the course."

UX & UI

UX-UI Design Curriculum

14 Weeks

01 The Basics

Introduction to UX

Chapters:

- UX vs UI.
- Introduction to interaction design (IxD).
- Understanding human computer interaction (HCI).
- Good Vs Bad Products

02 Foundations First!

UX Laws & Heuristic Evaluation

Chapters:

- Design Thinking: Solving real problems creatively.
- Design Thinking Process: Empathize, Define, Ideate, Prototype, Test.
- Finalize Problem statement.

03 Dive Deep

Understanding User Needs through Research & Surveys

Chapters:

- Concept Presentation.
- User-Centered Design: Building for Real People.
- Stakeholder interview.
- Qualitative and Quantitative research.

04 Practicals

Design Strategy

Chapters:

- Types of Task Analysis.
- Eco System model.
- Qualitative and Quantitative research.
- Human and Machine Interaction Activity

05 Research Insights

Crafting User-Centric Solutions

Chapters:

- Telling the Story of Your Design.
- Building UX Documentation.
- User Personas & Mapping.
- Real-World Design Challenges.

06 Visual Storytelling

Role of Visuals in UX: Clarity & Aesthetics

Chapters:

- Creating User Scenarios & Storyboarding.
- Conducting Competitive Analysis.
- Card Sorting & Tree Testing.
- Ensuring User-Friendly Navigation.

07 Sketch & Scribble

Organizing Content for Easy Navigation

Chapters:

- Building Information Architecture.
- Turning Wireframes into Interactive Models.
- The Role of Logos in UX: First Impressions & Brand Recall.
- 101: Gathering Real Feedback.

08 UI Fundamentals

First Steps in Figma, Tips & Tricks

Chapters:

- Introduction to UI Design.
- Figma Overview & Basic Tools.
- Colors, Typography, and Grids in UI
- Complete Guide to Mid-fidelity Wireframes.

09 Advanced UI Theory

Basics of UI Color Systems, Typo & Spacing

10 Layout Like a Pro

Basics of Frames & Autolayout

Chapters:

- Pairing and Font Psychology.
- Color Harmony Rules.
- Creating Color Palettes in Figma.
- Layouts Spacing & Grids

Chapters:

- Autolayout Exercises.
- Master Styles & Libraries in Figma.
- Basics of Components & Variants.
- Developer Handoff

11 Polish and Present

Preparing for Portfolio Presentation of Your Work

Chapters:

- Perfecting Visual Details.
- Preparing UI Designs for Presentation: Mockups and Case Studies.
- Peer Review Session: Feedback on Final Projects.

12 Design Jam

Real-World Design Challenges: Group Exercises

Chapters:

- How to improve your App's Interface.
- Redesigning Website.
- Redesigning Mobile App.
- UI Group Project.

13 Pitch Perfect!

Portfolio Complete Guide

Chapters:

- Prototyping Basics.
- Documentation & Handoff.
- UX research & Testing (User Analysis)
- Preparing for UX Design Interviews

14 Graduation

Graduation Ceremony & Certification

Chapters:

- Crafting Mock Interviews & Presentations.
- Final Project Submission & Peer Review.
- Networking Tips for Designers.
- Feedback Session

100%

PLACEMENT ASSISTANCE

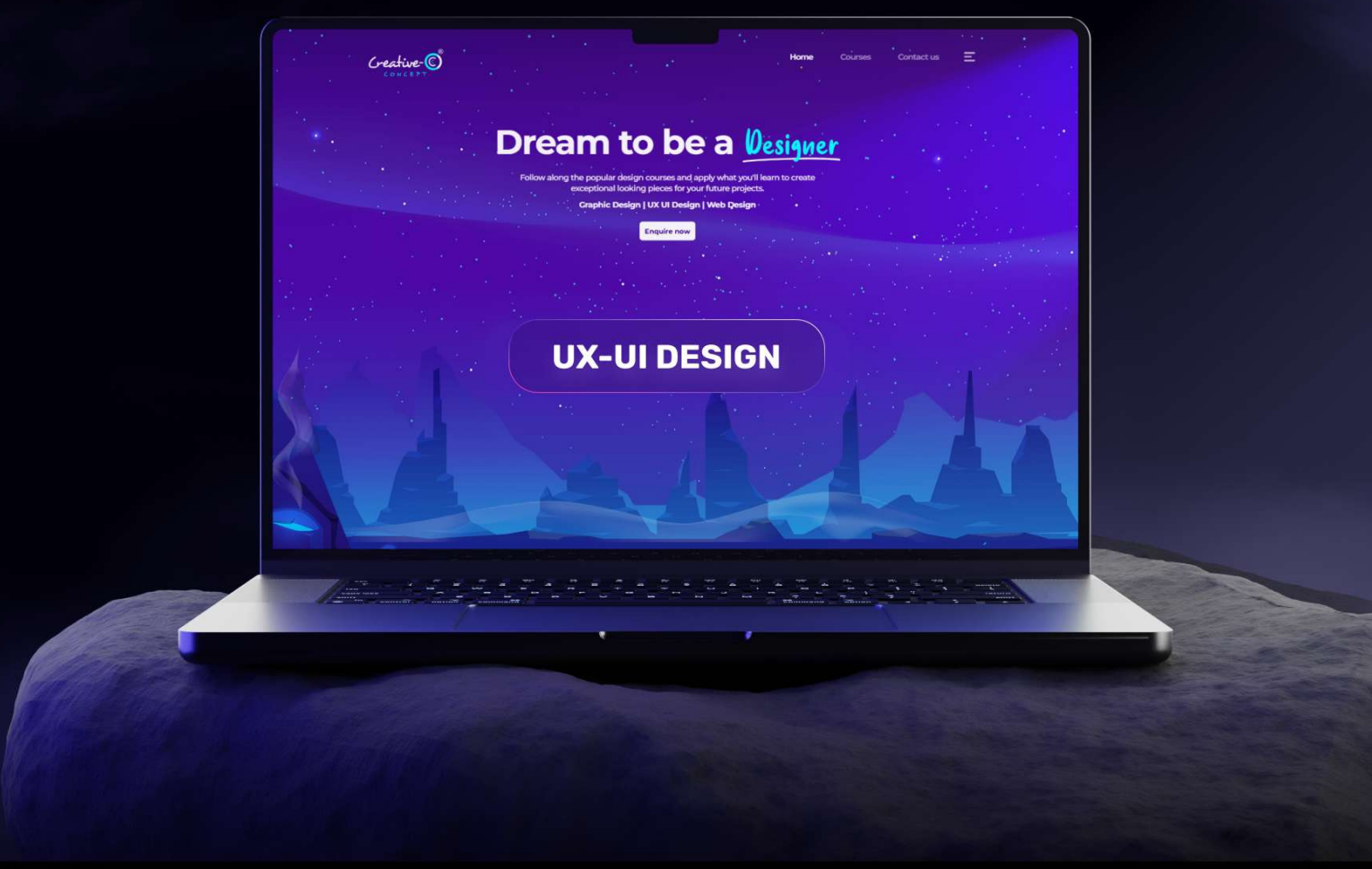

Dream to be a *Designer*

Follow along the popular design courses and apply what you'll learn to create exceptional looking pieces for your future projects.

Graphic Design | UX UI Design | Web Design

JOIN TODAY